


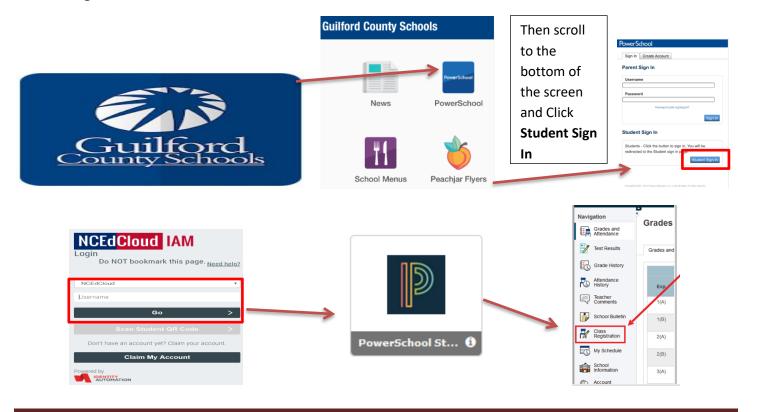


All rising middle and high school students will use the PowerSchool Student Portal to enter course requests for the upcoming school year. Your school should provide specific information regarding the process. A student can access PowerSchool Student Portal one of two (2) ways; find choices below:

Use the following web address link to access PowerSchool for Students: (Screen shots below)
my.ncedcloud.org > NCEdCloud log in screen appears > Enter Username and Password > Go >
Click PowerSchool Student > Class Registration.



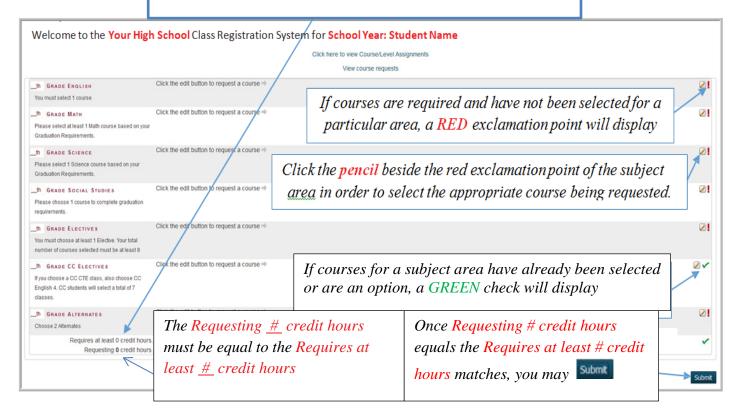
2. Access from the Guilford County School App: (Screen shots below) Access the GCS App or Download the GCS App (only have to download the app once) from Google Play or Apple Store > Click the GCS App icon > PowerSchool > Click Student Sign In > NCEdCloud Cloud log in screen appears > Enter Username and Password > Go > Click PowerSchool Student > Class Registration.






#### After choosing Class Registration: The Class Registration screen will appear

This screen will indicate that courses have not been requested by the 0 credit hours at the bottom of the screen.

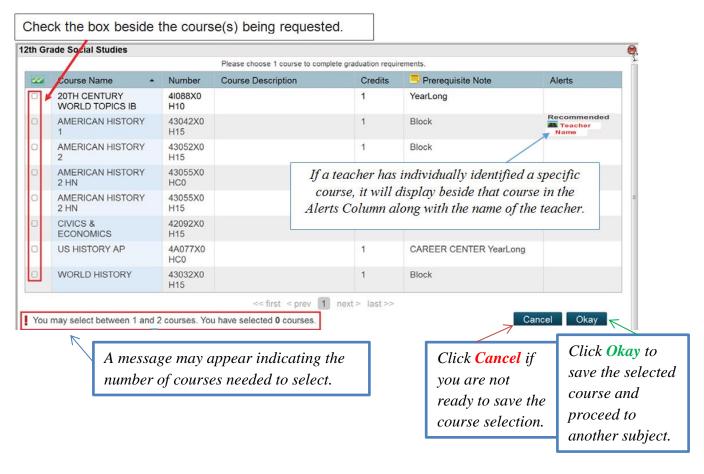


#### Explanation of the hyperlinks available on this screen:

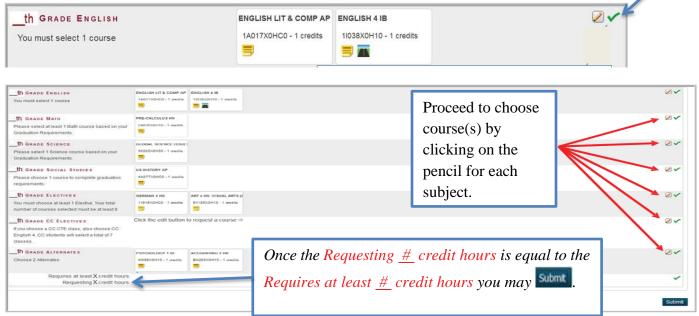




#### **Next:**



Once the selection(s) is/are made, a green check will appear next to the pencil, indicating you have completed the requirement for that subject course:



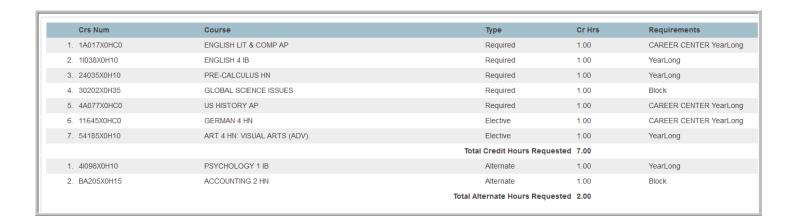


Be sure you have selected the required number of courses indicated by the school's instructions. If the required number of courses is <u>not</u> selected, the screen will prompta failure message preventing submission. Proceed to select the required courses and Submit again.



Class Registration dates are set at each school for each grade level, to actively select course requests for the upcoming school year.

Once the Class Registration window has closed and/or the student has met with his/her School Counselor, student/parent will only be able to view the requested courses on the Class Registration screen for the scheduling year. There will be no submit button, it will only be a view.



#### **Information**:

If you have issues accessing PowerSchool, please follow your school's established process for login issues.

For questions or assistance with the course selection process, please contact your School Counselor.